Victor Steinberg



Video Standards

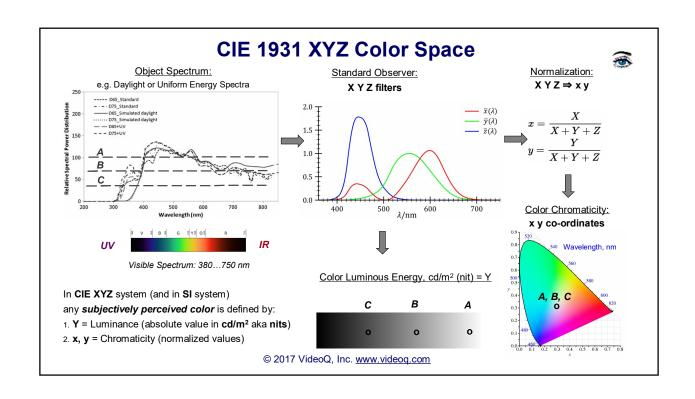
Signals, Formats and Interfaces

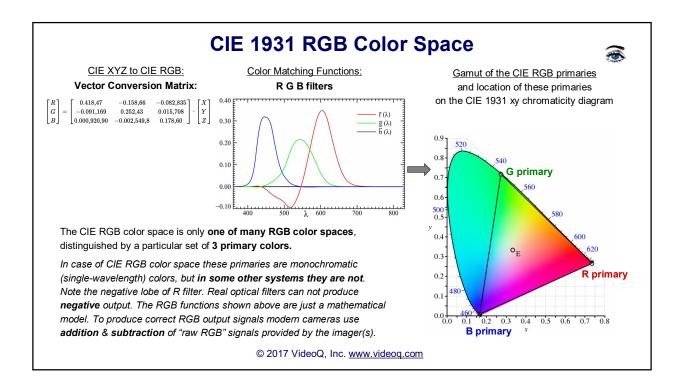
Part 2

Color Perception & Color Rendition



www.videoq.com





Trichromacy & Color Rendition



Trichromacy is the possessing of three independent **channels** for conveying color information, derived from the three different types of **cone cells in the eye**.

The XYZ and RGB systems exploit this human eye feature: the enormous amount of information contained in the original **spectral distribution** is reduced to just **3 numbers**.

Very useful side-effect of such transformation is the existence of an **infinite number** of spectral distributions resulting in the same XYZ or RGB values, i.e. sharing the same **perceived color**.

This is known as **metamerism**. Colors that match this way are called **metamers**.

RGB display does not provide for **spectral color match**; instead it produces the spectrum consisting of 3 narrow-band R, G and B light outputs, which **look** for the human eye like the original color, i.e. display always generates metamers.

So, color TV is an illusion (or "cheat" if you like).

BTW, "cheating twice" seldom works, that's why pointing your camera at the TV screen will never gives you good colors.

© 2017 VideoQ, Inc. www.videoq.com

SD, HD and UHD RGB Color Spaces White point (D₆₅) Primary color Color space SD (ITU-R BT.601) Уw x_R УR $\mathbf{x}_{\mathbf{G}}$ Уg ХB 625 line 0.3127 0.3290 0.640 | 0.330 | 0.290 | 0.600 | 0.150 | 0.060 525 line 0.3127 0.3290 | 0.630 | 0.340 | 0.310 | 0.595 | 0.155 | 0.070 White point **Primaries** HD (ITU-R BT.709) Color space 0.8 ITU-R BT.709 0.3127 | 0.3290 | 0.64 | 0.33 | 0.30 | 0.60 | 0.15 | 0.06 0.7 White point UHD (ITU-R BT.2020) Color space 0.6 Уw \mathbf{x}_{R} УR x_{G} УG ITU-R BT.2020 | 0.3127 | 0.3290 | 0.708 | 0.292 | 0.170 | 0.797 | 0.131 | 0.046 0.5 The bigger triangle is new Rec. 2020 (UHD), while the smaller one is Rec. 709 (HD). 0.4 Clearly, there's a noticeable difference. 0.3 But this improvement affects only the rendition of super-saturated "vivid" colors, 0.2 which very seldom appear in real life. 0.1 Note that human face (flesh tone), grass, sky, red flag and other "regular" colors (within the smaller triangle) look exactly the same on SD, HD and UHD screens. 0.1 0.2 0.3 © 2017 VideoQ, Inc. www.videoq.com

YUV (YCbCr) & RGB Color Spaces

YCbCr aka YUV is a family of color spaces used as a part of the color image pipeline in video systems.

Big advantage of YUV color space is that any errors in UV (color difference) signals, such as significant loss of sharpness, are much less noticeable than the corresponding RGB errors.

The RGB to YUV conversion and inverse YUV to RGB conversion may produce marginal color shifts, especially if 8 bit signals are used. With proper processing these errors are usually not noticeable.

SD RGB to SD YUV Conversion:

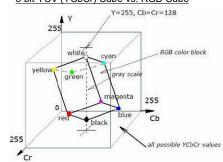
$$\begin{bmatrix} Y \\ U \\ V \end{bmatrix} = \begin{bmatrix} 0.299 & 0.587 & 0.114 \\ -0.14713 & -0.28886 & 0.436 \\ 0.615 & -0.51499 & -0.10001 \end{bmatrix} \begin{bmatrix} R \\ G \\ B \end{bmatrix}$$

HD RGB to HD YUV & HD YUV to HD RGB Conversion:

$$\left[\begin{array}{c} Y \\ U \\ V \end{array} \right] = \left[\begin{array}{ccc} 0.2126 & 0.7152 & 0.0722 \\ -0.09991 & -0.33609 & 0.436 \\ 0.615 & -0.55861 & -0.05639 \end{array} \right] \left[\begin{array}{c} R \\ G \\ B \end{array} \right]$$

$$egin{bmatrix} R \ G \ B \end{bmatrix} = egin{bmatrix} 1 & 0 & 1.28033 \ 1 & -0.21482 & -0.38059 \ 1 & 2.12798 & 0 \end{bmatrix} egin{bmatrix} Y \ U \ V \end{bmatrix}$$

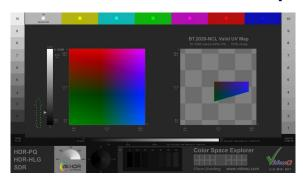
8 bit YUV (YCbCr) Cube vs. RGB Cube



This diagram shows that only **some** combinations of YUV values (so called "valid" or "legal" colors) correspond to valid RGB values.

© 2017 VideoQ, Inc. www.videoq.com

VQCSX – **VideoQ** Color Space Explorer [™] Dynamic Test





Time

In 50 seconds this sophisticated dynamic source tests more than one billion (1024³) colors of the 10 bit YUV color space. Thus it covers all combinations of Y, U and V values – from 0 to 1023 in each channel, including all "illegal" colors.

VQCSX is equally suitable for **SDR**, **HDR-PQ** and **HDR-HLG** systems, checking processors, codecs and display performance. VQCSX is also suitable for both visual and instrumental tests, the results are visible on regular video monitors, waveform monitors and/or vectorscopes. VQCSX is especially efficient in combination with the VideoQ **VQV** Viewer-Analyzer tool.

© 2017 VideoQ, Inc. www.videoq.com

About This Presentation

Produced by Josef Marc

Written by Victor Steinberg, PhD

Narrated by Josef Marc

Conceived by Roderick Snell

Technical consulting by Maxim Levkov

Based on the book

"Video Standards: Signals, Formats and Interfaces" by Victor Steinberg Published by Snell & Wilcox

For further reading we recommend wikipedia.org

© 2017 VideoQ, Inc. www.videoq.com

About VideoQ

Company History

- Founded in 2005
- · Formed by an Engineering Awards winning team sharing between them decades of global video technology.
- VideoQ is a renowned player in calibration and benchmarking of video processors, transcoders and displays, providing tools and technologies instantly revealing artifacts, problems and deficiencies, thus raising the bar in productivity and video quality experience.
- VideoQ products and services cover all aspects of video processing and quality assurance from visual picture
 quality estimation and quality control to fully automated processing, utilizing advanced VideoQ algorithms and robotic
 video quality analyzers, including latest UHD and HDR developments.

Operations

- · Headquarters in Sunnyvale, CA, USA
- · Software developers in Silicon Valley and worldwide
- · Distributors and partners in several countries
- · Sales & support offices in USA, UK



© 2017 VideoQ, Inc. www.videoq.com

•